Prevention of oral cancers



Dr Prasanna Jayasekara

BDS, MSc, MD (Community Dentistry)

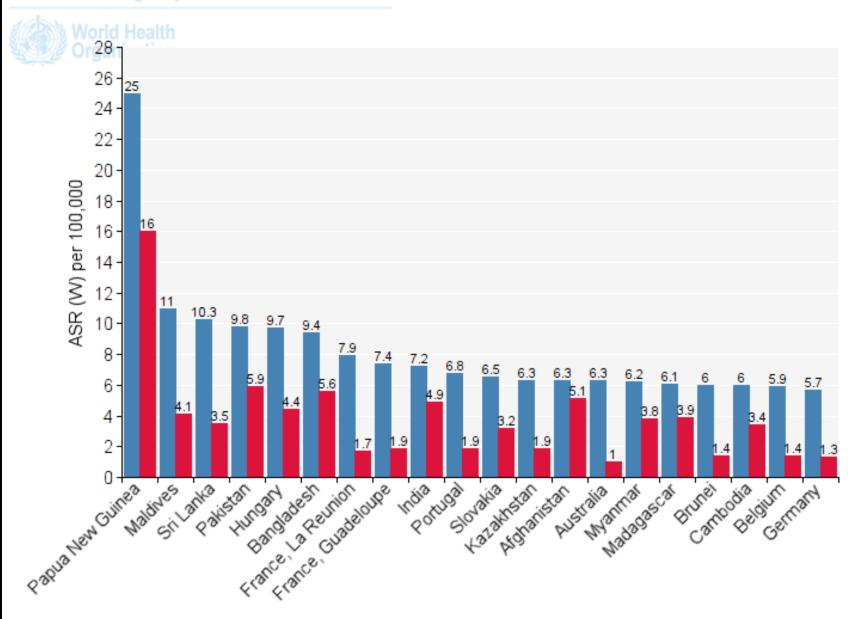
Consultant in Community Dentistry

National Cancer Control Programme

Colombo 5



International Agency for ResearcLip, oral cavity: both sexes, all ages



According to 2012 world cancer data

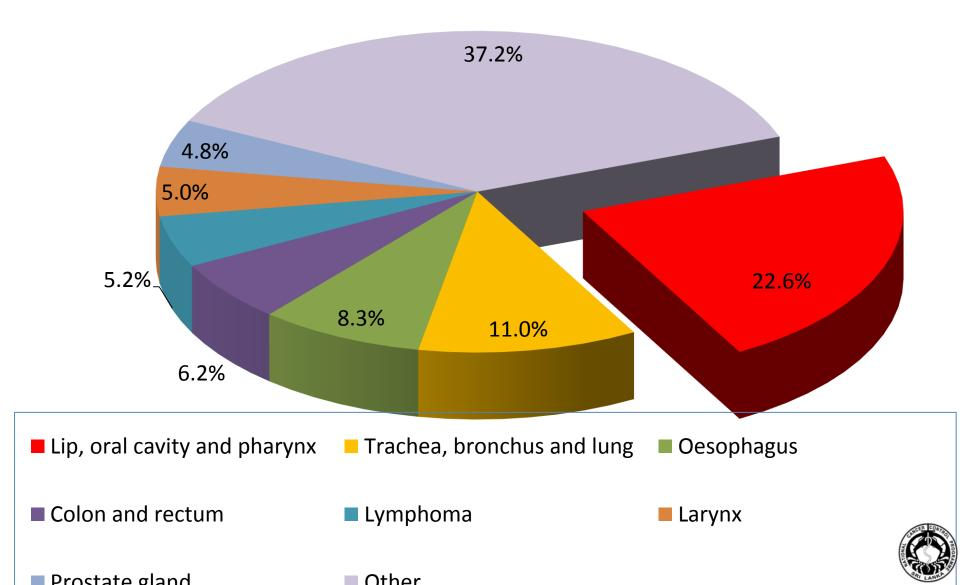
Number of new oral cancer patients - 3 03 040

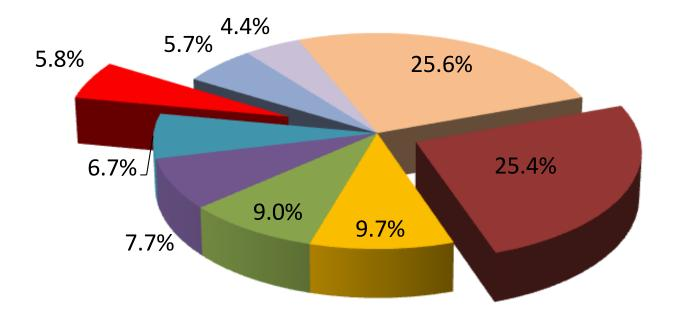
Number of deaths due to oral cancer - 1 46 269

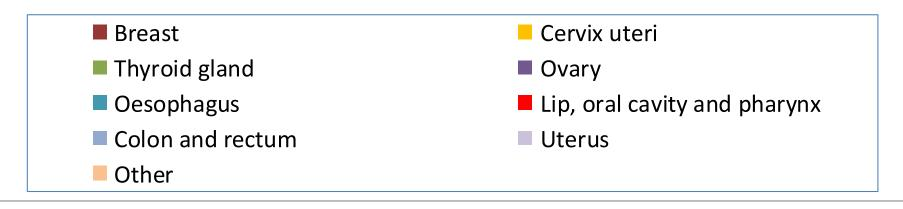
According to 2008 Sri Lankan cancer data

Number of new oral cancer patients - 2107

Leading cancer sites for males in SL - 2009

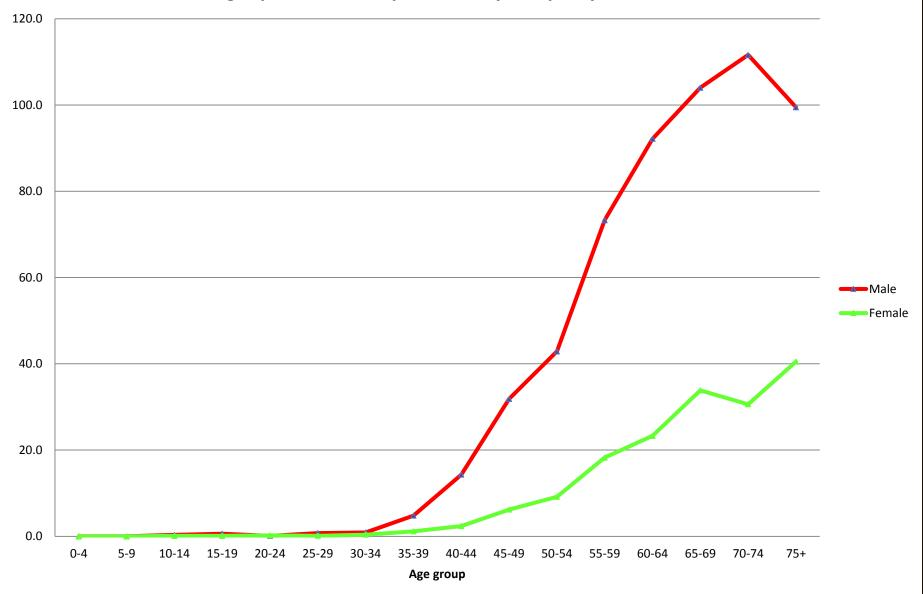






New oral cancer patients reported from 2005 - 2009 in Sri Lanka —Total -Male Femal

Age specific rates- Lip, oral cavity and pharynx - 2009



Risk Factors of OC & OPMD

- 1. Betel quid / areca nut chewing
- Tobacco in various forms smoking / smokeless
- 3. Heavy alcohol consumption



Betel Quid



Betel Quid



Tobacco contains 28 carcinogens



Areca nut contains 4 carcinogens

Composition of the different types of chewing substances

Chewing substance	Betel	Areca nut	Tobacco	Slacked lime
Betel quid with tobacco	X	X	X	X
Betel quid without tobacco	X	X		X
Areca	X			
Pan masala		X		X
Khaini			X	X
Mawa		X	X	X

PRODUCTS USING ARECA NUT



Babul beda



Mawa



Saravita



Panparag

Commercially prepared Arecanut





White patches/ Leukaplakia



Red patches / Erythroplakia



White and red patches / Erythroleukoplakia



Oral Sub mucous Fibrosis










Prevention of OPMD

Clinical oral examination by a dental surgeon.



Self oral examination



Self oral examination

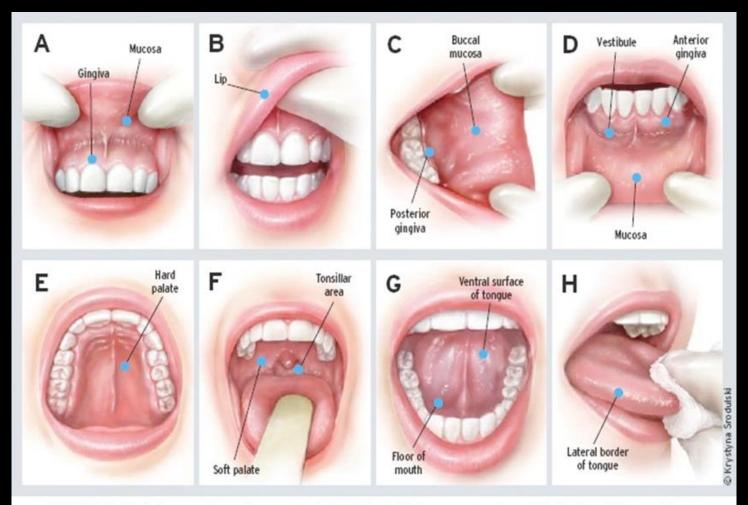


FIGURE 1. A brief screen for oral cancer includes this eight-step examination of the inside of the mouth.

High risk individuals for oral cancer

- Estate workers
- Labourers
- Bus drivers/ conductors
- Three-wheel drivers

High risk individuals for oral cancer

- People who chew betel everyday
- People who chew betel, smoking and consume alcohol
- Who consume commercial arecanut products

High risk individuals for OPMD and oral cancer should do

self oral examination once a month

clinical oral examination once a year

